#### **Platform**

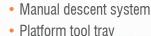
- 0.76 m x 1.52 m low mount platform
- Side entry with drop bar mid rail
- Multiple function operation
- Full proportional drive joystick control with integral thumb steer switch
- Full proportional main boom and swing joystick control
- Multiple speed control for lower boom, telescope, jib and platform rotate
- Selectable creep speed on drive / lift and swing functions
- 1.22 m articulating jib
- JibPLUS® with 4 way axis 1.22m Jib
- 180 degree powered platform rotator
- Platform console machine status light panel
- · Load sensing system
- AC power cable to platform

### **Power & Transmission**

- Two Wheel Direct Electric Drive
- 8 x 6V 370 A/hr deep cycle batteries
- Automatic traction control
- Programmable "Personality" settings
- On-board self-diagnostic testing
- Enclosed battery / electrical compartment
- 20 amp automatic battery charger
- Automatic rear wheel brakes
- Sculptured ABS hoods

## **Functional Equipment** & Accessories

- · 3 degree tilt alarm and indicator light
- 240/55 17.5 foam filled tyres
- 1.75m frame
- Lifting/tie down lugs
- Ground control selector switch with key lock
- Battery condition indicator








## **Available Options**

- 0.76 m x 1.22 m low mount platform
- Side entry with inward swing gate
- Non mark solid rubber tyres
- 240/55 17.5 non marking foam filled tyres
- 305A/hr maintenance free AGM batteries in lieu of standard
- All motion alarm
- Alarm package <sup>2</sup>
- Platform worklights
- Head and tail lights
- Amber strobe light
- Plugs & Sockets
- Acrylic console shield
- Cylinder bellows



<sup>2</sup> Includes all-motion alarm and amber strobe light.



230 kg

9 m

6 m

0 m

3 m

# M400AJP ARTICULATING BOOM LIFTS

		- 15 r
Platform Height	12.19 m	_
Horizontal Outreach	6.83 m	- 12
Up and Over Height	6.55 m	_
Swing (non-continuous)	360°	_ 9 m
Platform Capacity - Unrestricted	230 kg	_
Platform Rotator (Hydraulic)	180°	_ 6 m
Jib - Overall Length	1.24 m	_
Jib - Range of articulation	144°(+84°/-60°)	_ 3 m
JibPLUS® - Range of articulation	180° Horizontal	_
A. Platform Size	0.76 m x 1.52 m	_ 0 m
B. Overall Width	1.75 m	_
C. Tailswing (working condition)	Zero	
D. Stowed Height	2.01 m	
E. Stowed Length	6.71 m	
F. Wheelbase	2.01 m	
G. Ground Clearance	0.22 m	
Machine weight <sup>1</sup>	6,350 kg	_
Maximum Ground Bearing Pressure	5.2 kg/cm <sup>2</sup>	
Drive Speed	5.1 km/h	_
Gradeability	30%	
Tyres	240/55-17.5 Foam Filled	_
Turning Radius - Inside	0.61 m	_
Turning Radius - Outside	3.15 m	_
Electrical System	48V DC	_
Batteries	8 x 6V 370 A/hr	_
Drive Motors	Dual Electric Traction	
Brakes	Automatic Spring Applied	
Hydraulic Motor	Perm. Magnet	
Hydraulic Pump	Gear Pump	
Hydraulic Reservoir	20 L	
Generator Set - Fully Automatic	Kubota OC60 Air-cooled 5 kW	
Generator Fuel Tank	15 L	

leading designer and manufacturer of access equipment and complementary services and attachments.

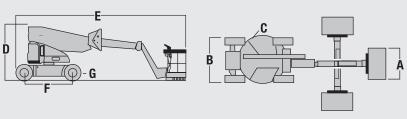
JLG Industries, Inc. is a

JLG has manufacturing facilities in the United States, France, Romania, China and Belgium.
Customers throughout Europe, Scandinavia, Africa and the Middle East benefit from a network of dedicated sales and service operations designed to deliver the highest levels of support.

JLG is an Oshkosh Corporation company.

www.jlgeurope.com

 $<sup>^{\</sup>rm 1}$  Certain options or country standards may increase weight and/or dimensions.



JLG is continually researching and developing products and reserves the right to make modifications without prior notice. All data in this document is indicative. Certain options or country standards will increase weight. Specifications may change to meet country standards or with the addition of optional equipment.